



Features

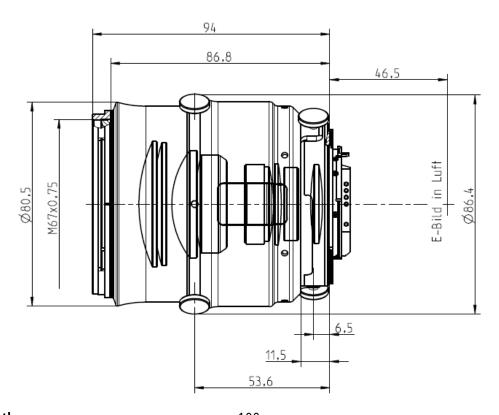
- Fast f/2.0 aperture
- Low distorsion
- Precise manual focusing
- Robust full-metal construction
- Continuous aperture setting or click stop
- For industrial cameras up to sensor sizes of 24x36 mm or 41mm line sensors
- High optical performance both at infinity and at 1:2 scale
- Features special screws to fix focus and aperture settings even in rough situations

Camera Mounts

Available with F mount or M42 screw mount



Technical Specifications

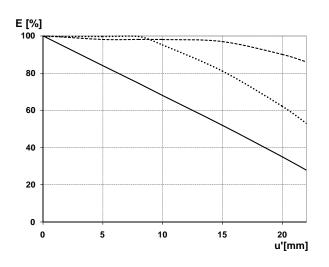


100 mm
f/2 — f/22 (1/ 2 stop intervals or continuous)
9/8
440 mm (1.44 ft.) — ∞
250 mm (0.82 ft.) — ∞
25 / 21 / 14 °
43 mm (1.7")
F-Mount: 46,5 mm (1.8"); M42-Mount: 45,5 mm
48 x 72 mm (1.9 x 2.8"), line 86 mm (3.3")
1:2
M 67 x 0.75
875 g (1.9 lbs.)
F bayonet, M42

^{*} referring to 35 mm format



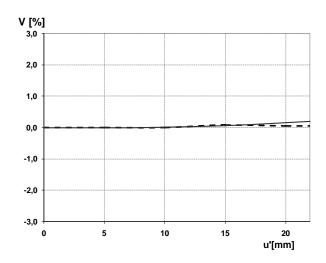
Relative Illuminance*



The relative illumination shows the decrease in image brightness from the image center to the edge in percent.

- __ f-number 2
- ... f-number 2 M=1:2
- --- f-number 4

Relative Distortion*

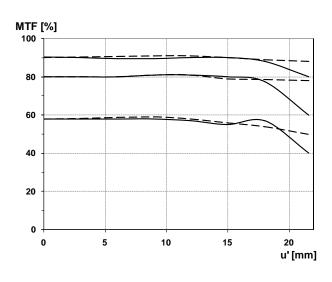


The relative distortion shows the deviation of the actual image height from the ideal one in percent.

^{*}Data for infinite focus setting

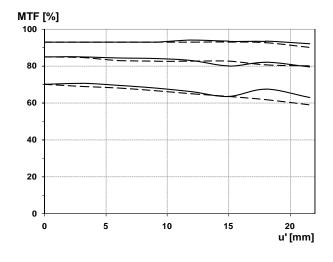


MTF Charts*



The Modulation Transfer (MTF) as a function of image height (u) and slit orientation (sagittal, tangential) has been measured with white light at spatial frequencies of R = 10, 20 and 40 cycles/mm.

f-number 2 ___ Sagittal ... Tangential

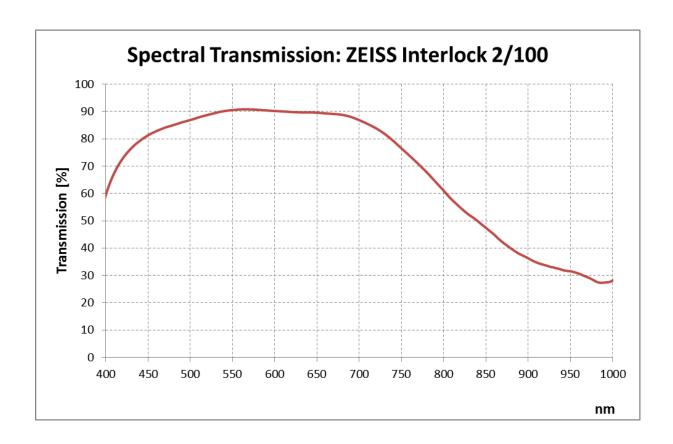


f-number 4 ___ Sagittal ... Tangential

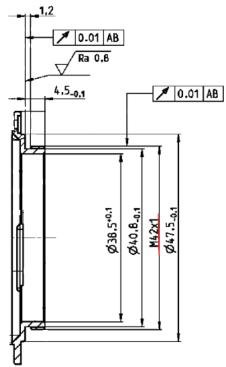
^{*}Data for infinite focus setting



Spectral Transmission







M42 Mount for 45,5 mm Flange Focal Distance

The diameter of the camera/lens adapter must not exceed 55 mm at the lens side!