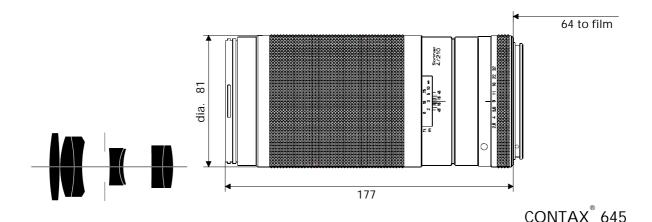
Sonnar<sup>®</sup> T\* 4/210



The **Sonnar**<sup>®</sup> T\* 4/210 lens is an autofocus telephoto lens similar to a 135 mm lens on a 35 mm Contax<sup>®</sup> SLR. The optical system was designed using the latest technology, incorporating internal focusing (IF) and the most recent optical glass types. It shows outstanding performance.

The **Sonnar**<sup> $\degree$ </sup> T\* 4/210 lens can deliver telephoto shots of high quality and perfect corner-to-corner uniformity even at wide open aperture.

10 11 39

This is what fashion photographers need to blur out unwanted background with a shallow depth of field, making their subjects stand out impressively. Combined with the autofocus of the Contax<sup>®</sup> 645 the **Sonnar**<sup>®</sup> T\* 4/210 lens brings new possibilities to such fields as fashion and beauty photography, sports celebrities in action, performing artists on stage, musicians in concert, playing kids, pets and the like. The resulting images can be blown up to poster size with significantly better results than a 35 mm photo could deliver.

<u>Preferred use:</u> portraits, kids, pets, animals, fashion, beauty, sports and action

<b>Cat. No. of lens:</b> Number of elements: Number of groups:	
Max. aperture: Focal length: Negative size:	
Angular field 2w: Mount: Filter connection:	
Focusing range: Aperture scale: Weight:	

7 4 1:4 209.6mm 41.5 x 56mm 19° Contax 645 Mount screw-in type, thread M72x0.75 ∞ to 1.4m 4 - 5.6 - 8 - 11 - 16 - 22 - 32 - 45 approx. 1178 g

Entrance pupil: Position: 61.6mm behind the first lens vertex Diameter: 51.1mm Exit pupil<sup>\*</sup>: Position: 74.2mm in front of the last lens vertex Diameter: 47.2mm Position of principal planes\*: H: 40.5mm behind the first lens vertex H': 93.3mm in front of the last lens vertex Back focal distance: 116.3mm Distance between first and last lens vertex: 116.3mm

\*at ∞



# Performance data: Sonnar<sup>®</sup> T\* 4/210 Cat. No. 10 11 39

## 1. MTF Diagrams

The image height u - calculated from the image center - is entered in mm on the horizontal axis of the graph. The modulation transfer T (MTF = Modulation Transfer Factor) is entered on the vertical axis. Parameters of the graph are the spatial frequencies R in cycles (line pairs) per mm given at the top of this page. The lowest spatial frequency corresponds to the upper pair of curves, the highest spatial frequency to the lower pair. Above each graph, the f-number k is given for which the measurement was made. "White" light means that the measurement was made with a subject illumination having the approximate spectral distribution of daylight. Unless otherwise indicated, the performance data refer to large object distances, for which normal photographic lenses are primarily used.

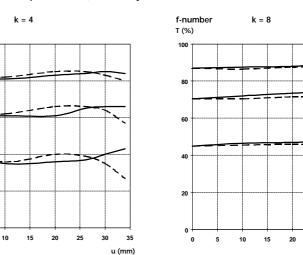
#### 2. Relative illuminance

In this diagram the horizontal axis gives the image height u in mm and the vertical axis the relative illuminance E, both for full aperture and a moderately stopped-down lens. The values for E are determined taking into account vignetting and natural light decrease.

### 3. Distortion

Here again the image height u is entered on the horizontal axis in mm. The vertical axis gives the distortion V in % of the relevant image height. A positive value for V means that the actual image point is further from the image center than with perfectly distortion-free imaging (pincushion distortion); a negative V indicates barrel distortion.

Modulation transfer T as a function of image height u. Slit orientation: White light. Spatial frequencies R = 10, 20 and 40 cycles/mm



sag

\_ tan

25 30 35

u (mm)



f-number

T (%)

100

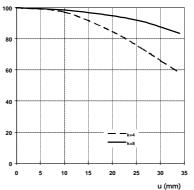
80

60

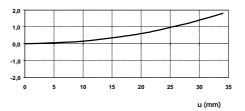
40

20

0 5



Distortion in % of image height u



Subject to change. Printed in Germany 09.03.99



#### Carl Zeiss Photoobjektive

Photoobjektive D-73446 Oberkochen Telephone (07364) 20-6175 Fax (07364) 20-4045 eMail: photo@zeiss.de http://www.zeiss.de